

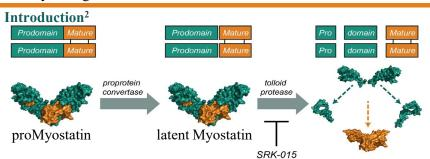
TOPAZ: Phase 2 Study Evaluating Efficacy and Safety of Apitegromab in Later-Onset Spinal Muscular Atrophy; An Interim Analysis

Amy Place^{1,2}, Doreen Barrett¹, Shaun Cote¹, George Nomikos¹, Guochen Song¹, Ryan Iarrobino¹, Yung Chyung¹

¹ ScholarRock Inc. 301 Binney Street, Cambridge, MA; ²Corresponding author; MedicalInquiry@ScholarRock.com https://scholarrock.com/our-pipeline

Abstract

Apitegromab (SRK-015) is a fully human, high-affinity antiproMyostatin monoclonal antibody that binds to human proMyostatin and latent myostatin and inhibits the tolloid-mediated proteolysis step for myostatin activation. As proMyostatin is the predominant form of myostatin in skeletal muscle, apitegromab inhibits myostatin activation directly in target tissues.¹



- Activation of myostatin requires two distinct proteolysis events that generate the active mature growth factor¹
- Apitegromab does not bind to mature myostatin or any form of GDF11, Activin A, or other TGF-β family members¹

Methods³

TOPAZ (NCT03921528) is a Phase 2, 52-week proof-of-concept study of IV apitegromab treatment as monotherapy or with an approved SMN upregulator (nusinersen) in 58 patients across 16 study sites in the US and EU. The 52-week Treatment Period is followed by a 52-week open-label Extension Period or a 12-week Follow-Up Period. Cohorts 1 and 2 are open-label, while Cohort 3 is a doubleblind, randomized arm (Fig 1). A pre-planned interim analysis was conducted following a 6-month treatment period across all three study cohorts (Fig 2; Tables 1 and 2)*.

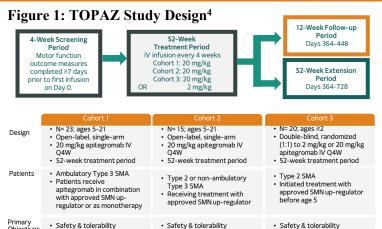


Table 1: TEAEs; All cohorts: most frequently reported⁴

in HFMSE

· PK & PD effects

· Immunogenicity

Mean change from baseline

TEAEs ≥ 5		Cohort 1		Cohort 2		Cohort 3	
Preferred Term (PT)	20 mg/kg, monotherapy (n=11)	20 mg/kg, adjunctive therapy (n=12)	Total (n=23)	20 mg/kg (n=15)	2 mg/kg (n=10)	20 mg/kg (n=10)	Total (n=20)
Subjects with any TEAE	10 (90.9)	9 (75.0)	19 (82.6)	13 (86.7)	9 (90.0)	8 (80.0)	17 (85.0)
Headache	5 (45.5)	3 (25.0)	8 (34.8)	3 (20.0)	2 (20.0)	1 (10.0)	3 (15.0)
Upper respiratory tract infection	3 (27.3)	2 (16.7)	5 (21.7)	2 (13.3)	3 (30.0)	3 (30.0)	6 (30.0)
Pyrexia	1 (9.1)	0	1 (4.3)	2 (13.3)	3 (30.0)	5 (50.0)	8 (40.0)
Nasopharyngitis	1 (9.1)	1 (8.3)	2 (8.7)	2 (13.3)	2 (20.0)	3 (30.0)	5 (25.0)
Cough	1 (9.1)	2 (16.7)	3 (13.0)	1 (6.7)	2 (20.0)	3 (30.0)	5 (25.0)



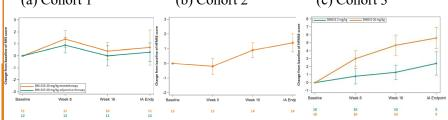


Table 2: TOPAZ Interim Analysis Results; mean improvements from baseline in HFMSE/RHS observed in each of the 3 cohorts⁴

	A	mbulatory Subjects (R	HS)	Non-Ambulatory Subjects (HFMSE)			
		Cohort 1		Cohort 2	Cohort 3		
	20 mg/kg pooled (n=23)	20 mg/kg monotherapy (n=11)	20 mg/kg +nusinersen (n=12)	20 mg/kg +nusinersen (n=14)	2 mg/kg +nusinersen (n=9)	20 mg/kg +nusinersen (n=9)	
Mean baseline change (95% CI)	0.5 (-1.1, 2.2)	0.7 (-2.5, 4.0)	0.3 (-1.4, 2.0)	1.4 (0.1, 2.7)	2.4 (-0.9, 5.8)	5.6 (2.5, 8.7)	
≥1-pt increase, n (%)	12/23 (52)	7/11 (64)	5/12 (42)	10/14 (71)	6/9 (67)	9/9 (100)	
≥3-pt increase, n (%)	6/23 (26)	4/11 (36)	2/12 (17)	3/14 (21)	4/9 (44)	6/9 (67)	

67% of total patients achieved ≥ 1 pnt increase in Hammersmith scores³ 35% of total patients achieved ≥ 3 pnt increase in Hammersmith scores³

Interim Analysis Summary: Results support the potential of Apitegromab to be the first muscle-directed therapy for patients with SMA

- Motor function improvements were observed in the primary efficacy endpoints at 6-months
- Dose response in primary endpoint was observed at 6 months: higher improvements over BL in high dose compared to low dose arm
- Supportive PK/PD results; high dose higher drug exposure and target engagement
- Incidence and severity of AEs were consistent with underlying patient population and background therapy

· Mean change from baseline

in HFMSF

· PK & PD effects

 Immunogenecity
Time to therapeutic effect between low and high dose

• Topline study results are due in Q2 2021

References: 1. Dagbay KB et al. J Biol Chem. 2020; 295(16):5404-5418; 2. Pirruccello-Straub M et al. Sci Rep. 2018; 8(1):2292; 3. Press release (October 27, 2020), available: www.scholarrock.com; 4. Data on File, Scholar Rock, Inc. Cambridge, MA.

Disclaimer: Apitegromab is an investigational drug candidate being developed and studied for SMA. The effectiveness and safety of apitegromab have not been established. Apitegromab has not been approved by the FDA or any other regulatory authority.

Acknowledgements

The authors thank the patients, PIs and SCs in the Ph 2 trial; and the apitegromab preclinical and clinical teams.



Mean change from baseline

in RHS

PK & PD effects