

Scholar Rock's Novel Approach to Improving Muscle Function in SMA Patients

Kimberly Long¹, Micah Webster¹, Adriana Donovan¹, Karen S. Chen², Kelly Howell², Sergey Paushkin², Ramzi Khairallah³, Karen O'Shea³, Nagesh Mahanthappa¹, and Alan Buckler¹ ¹ Scholar Rock, Cambridge, MA 02139, ² SMA Foundation, New York, NY 10019, ³ Myologica, New Market, MD 21774



Myostatin is a protein that prevents muscle growth

Mutations that prevent myostatin from functioning result in larger muscles in multiple species, including humans.

Animals that lack myostatin appear healthy; there have been no observed pathologies of other organ systems in the absence of myostatin.

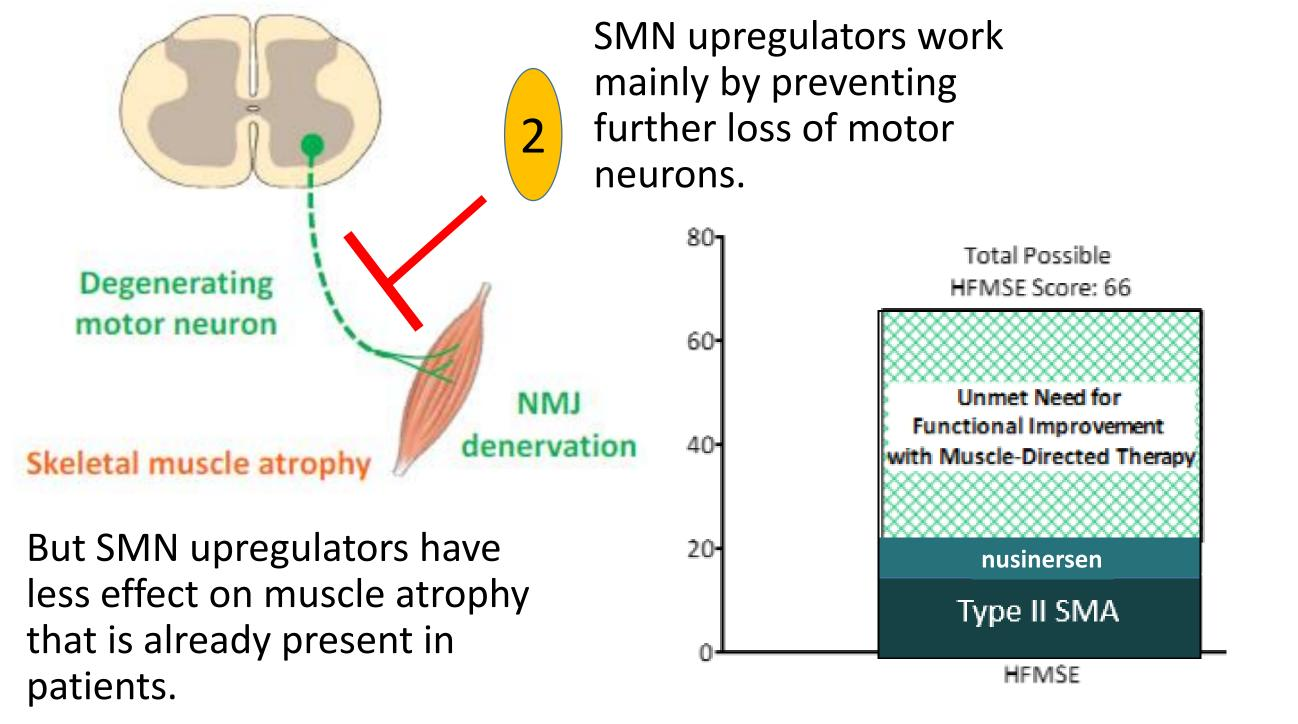
This suggests that using a drug to prevent myostatin from functioning could be an effective way to increase muscle growth and strength in patients with SMA.



There is an unmet medical need for a muscle therapy in SMA



SMN upregulators are having important impacts on neuromuscular function in SMA patients.



Myostatin inhibition has the potential to improve muscle function in SMA

➤ Myostatin inhibition preferentially affects Type II (fast twitch) muscle fibers. Fast twitch muscle is critical for short duration, power driven movements, such as rising to a standing position and lifting objects from the floor.

➤In SMA, fast-twitch muscle is often atrophied.

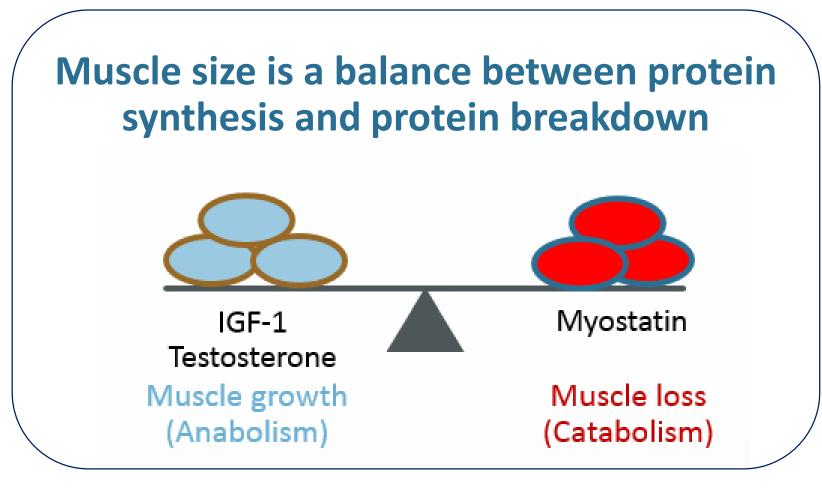
➤ Myostatin inhibition alone (e.g. in ambulatory type III patients) or in combination with any SMN splice modulator (e.g. in type II and nonambulatory type III patients) may provide benefits to SMA patients.

Acknowledgements

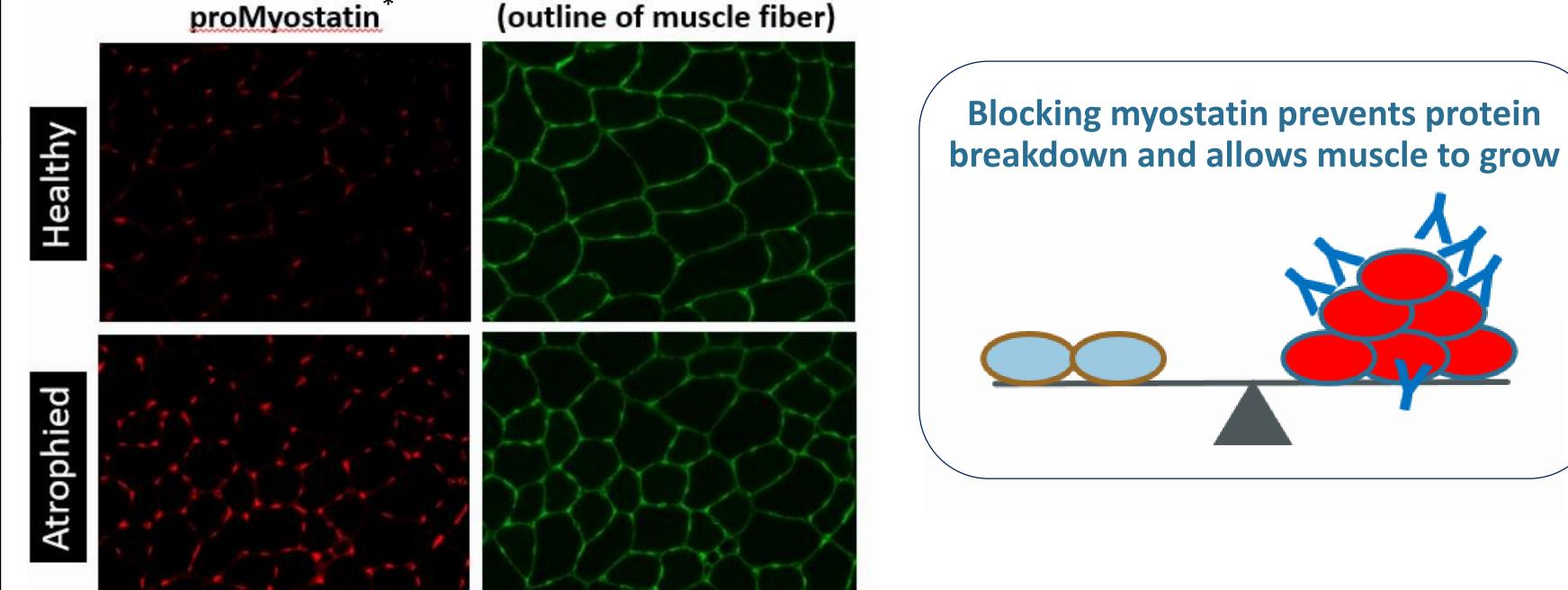
Scholar Rock would like to acknowledge the SMA Foundation for their support and guidance in conducting preclinical SMA studies.

Disclaimer: SRK-015 is an investigational drug candidate being developed and studied for SMA and other indications. The effectiveness and safety of SRK-015 has not been established and SRK-015 has not been approved by the FDA or other regulatory agency.

Myostatin promotes muscle protein breakdown



In disease, protein breakdown exceeds protein synthesis, leading to atrophy and weakness



Laminin

Most myostatin inhibitors also target related proteins

* The myostatin precursor

Specificity for myostatin is difficult to achieve.

TRADITIONAL APPROACHES

Most mature myostatin inhibitors can also inhibit other proteins

Antibodies to the receptor inhibit signaling of

multiple proteins

Safety concerns raised by lack of myostatin selectivity

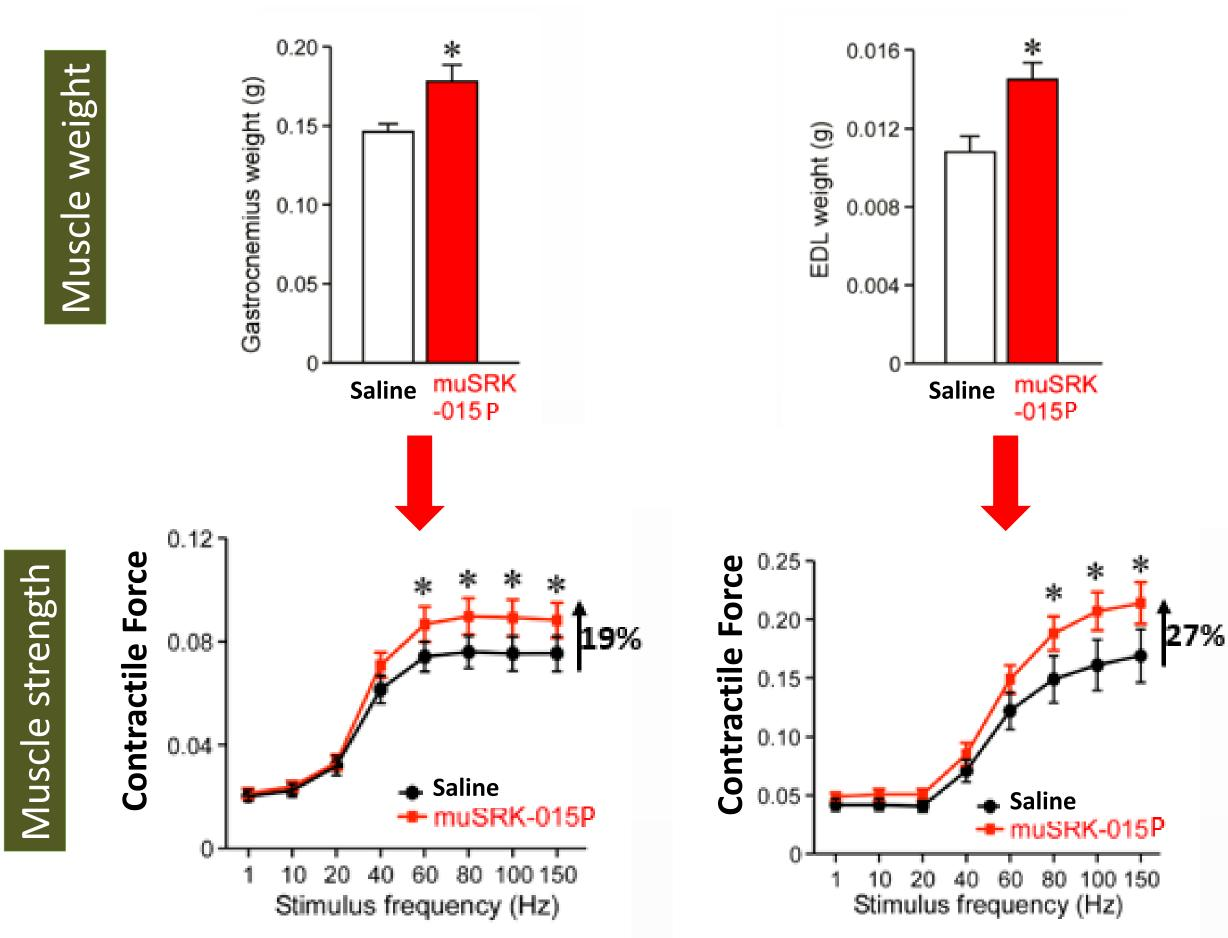
Myostatin is part of a large family of 33 related proteins which have a wide range of biological functions.

Some of these proteins are very similar to myostatin, so not all myostatin inhibitors can distinguish between myostatin and related proteins.

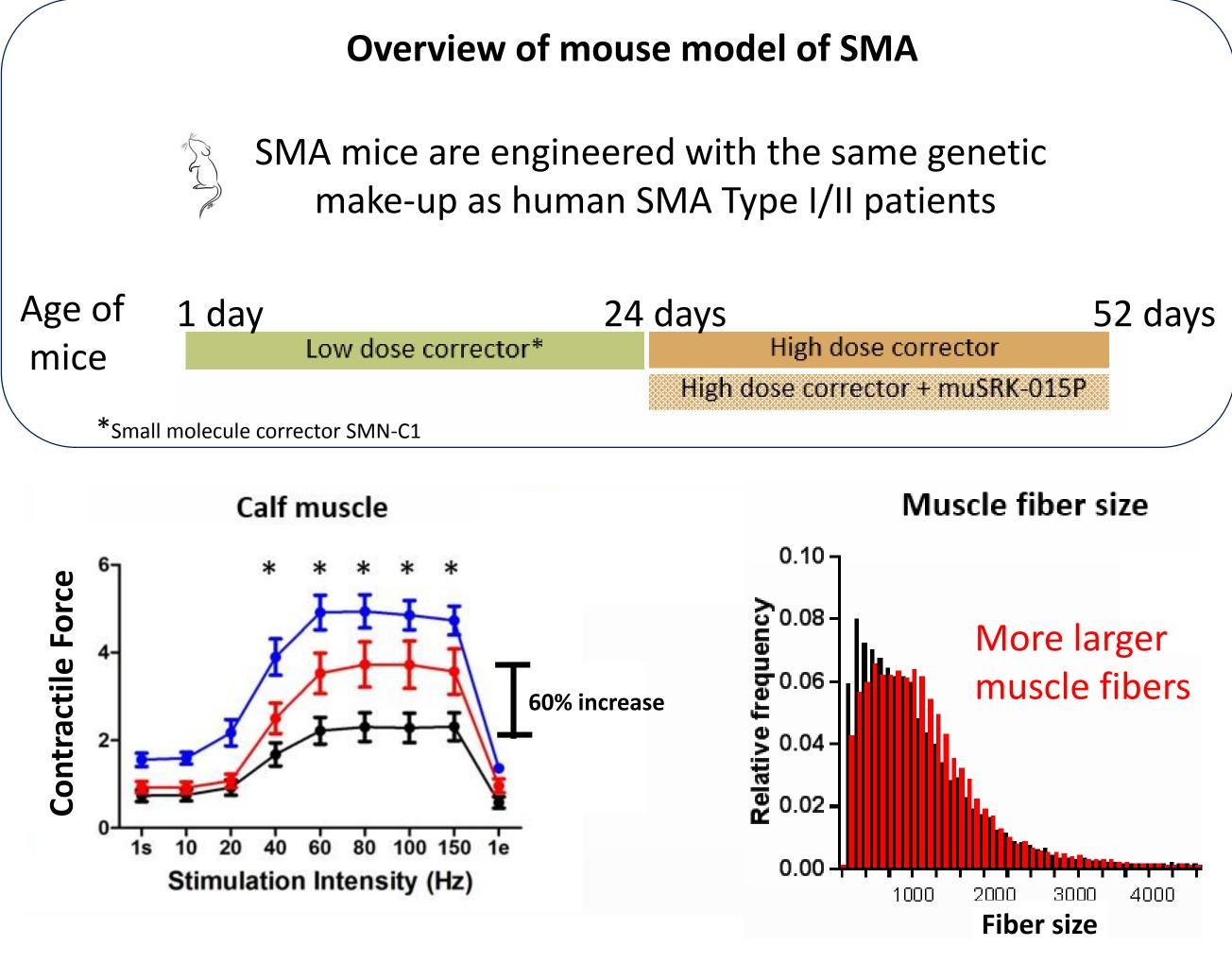
If a drug blocks multiple family members, there may be unwanted side effects.

Drugs that inhibit only myostatin, and not similar proteins, have the potential to limit possible safety concerns due to "off target" effects.

Inhibition of Myostatin improves muscle mass and strength in healthy mice



Muscle function in a mouse model of SMA is improved upon inhibition of Myostatin activation



Low-high

Low-high + muSRK-015P

SRK-015 is a specific inhibitor of Myostatin activation.

The specificity of SRK-015 for myostatin makes it particularly suited to investigation in pediatric indications.

SRK-015 Offers Therapeutic Potential for SMA

The lack of binding to related family members may reduce the potential for unwanted side effects that may occur with less specific drugs.

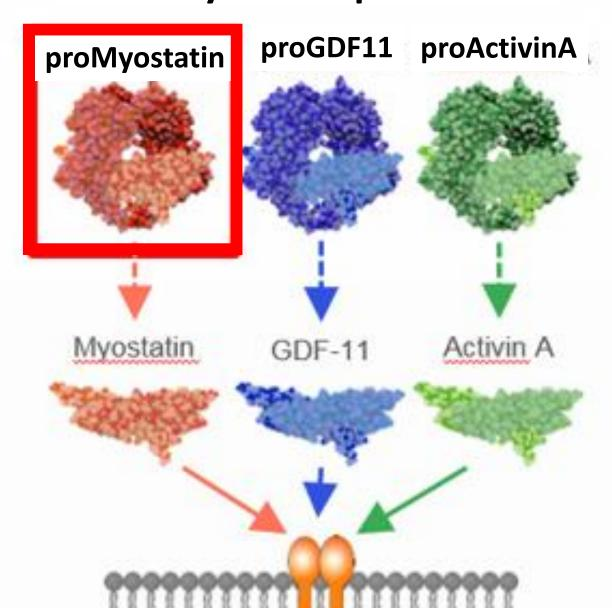
Scholar Rock has demonstrated that inhibition of myostatin activation is effective at increasing muscle mass and strength in multiple pre-clinical models, including a mouse model of SMA.

We anticipate SRK-015 to enter clinical trials ~mid-2018 in: Type II and non-ambulatory Type III in combination with an SMN splice modulator.

Ambulatory Type III as a monotherapy.

SRK-015 specifically inhibits myostatin activation

Selective targeting of proMyostatin, the myostatin precursor



SRK-015 binding to myostatin and related proteins

	SRK-015 binding
ProMyostatin	++
Latent Myostatin	++
Myostatin	-
ProGDF11	-
GDF11	-
ProActivin A	-
Activin A	-
ВМР9	_
BMP10	-
TGFβ1	-